



Agenda

Attendance

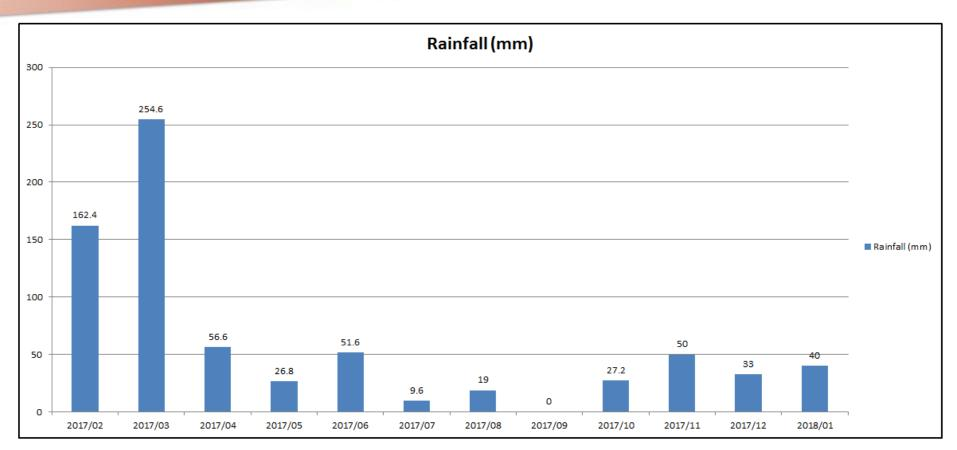
 Attendance: Barry Peden, Craig Morris, Anthony Mallon, Brendan Leo, Luke Pascot, Mark Beale, Geoff Tyssen, Peter Overton, John Gorman

Items_ Apologies:

- 1. Weather Rainfall, Wind
- 2. Air Quality Residential
- 3. Water Quality- Harbour Discharges
- 4. Environmental Improvements Berth 102 tour.
- 5. General business
- 6. Actions



Rainfall

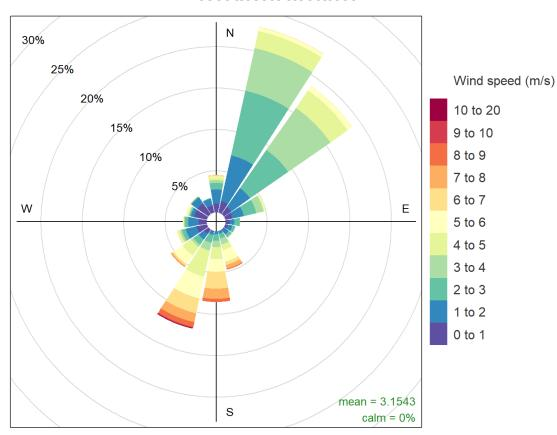


• Last significant rainfall March 2017, 254.6mm across month



Wind – January 2018

Northern monitor



Frequency of counts by wind direction (%)

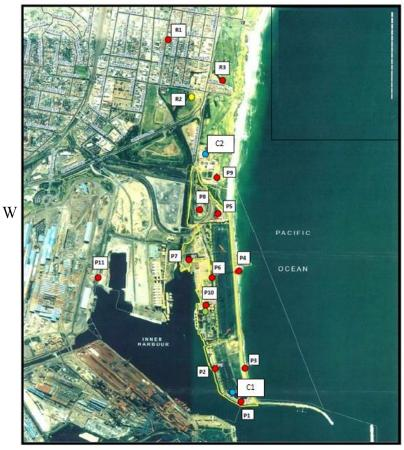
- Wind results
 measured at
 Northern dust
 gauge at SWTP
 January 2018
- Mixture of wind directions. Most and strongest from the north east followed by south west.
- 1m/sec = 3.6km/h



Dust Gauge Locations

PORT KEMBLA COAL TERMINAL DUST & WEATHER MONITOR LOCATIONS

N 16th October 2015



EPL No.	PKCT No.	Dust Monitor Location Description			
1	P1	25m south of Bulk Products Berth (BPB)			
2	P2	40m south of Bulk Products Berth stockyard			
3	Р3	40m east of Bulk Products Berth stockyard			
4	P4	40m east Coal Berth stockyard			
5	P5	Northern Pond (Pond No.1)			
6	P6	40m west Coal Berth stockyard			
7	P7	250m west of Coal Berth stockyard			
8	P8	PKCT north truckwash			
9	P9	Wollongong Wastewater Treatment Plant			
15	P10	North of PKCT Planning Office			
17	P11	Entry Gate to BlueScope Ro Ro (Berth 109)			
12	R1	157 Church Street (two gauges)			
19	R2	Vikings Oval, Wollongong (two gauges)			
TBA	R3	Links Seaside Apartments			
20	C1	Continuous Dust Monitor 1			
21	C2	Continuous Dust Monitor 2			

refer PKCT Environment Protection Licence(EPL) No. 1625 (EPA ID No.)

Dust Gauges- Environment Protection Licence monitoring sites

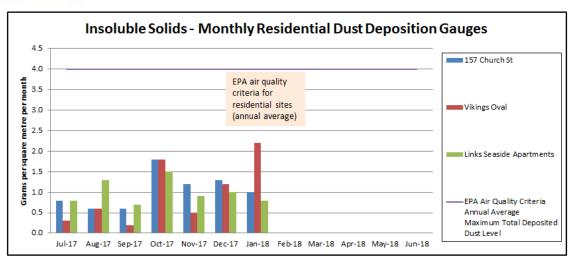
Sites denoted "P": industrial; "R": residential

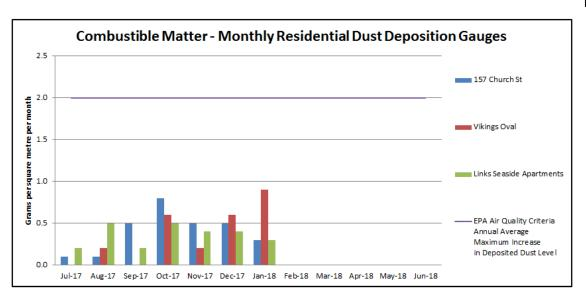
- Continuous Dust Monitor Sites- additional
 - (a) BlueScope High Volume Sampler & dust gauge
 - (b) PKCT EPL Monitoring Site R2 (2 gauges) Weather stations
 - (a) at each continuous dust monitor site
 - (b) PKCT Main Control Room





Depositional Dust - Residential





Since last meeting, the three residential dust gauges were all below EPA 12 month rolling average Air Quality Criteria for Insoluble Solids and Combustible Matter.

Nb criteria below is an annual average.

12 month rolling average Insoluble Solids*

- Ross St (Links) 1.0 g/m² month
- Church St 0.9 g/m² month
- Vikings Oval 1.3 g/m² month

12 month rolling average Combustible Matter*

- Ross St (Links) 0.4 g/m² month
- Church St 0.4 g/m² month
- Vikings Oval $-0.7 \text{ g/m}^2 \text{ month}$

*Feb 2017 to Jan 2018



Water Quality - Discharge

Monitoring Parameter	Number of Overflows	Maximum Recorded Value	Minimum Recorded Value	Mean Recorded Value	Compliant Samples %	EPL Limits
pН	43	9.5	6.9	7.9	n/a	Measurement only
TSS (mg/L)	43	34	< 5	18.1	100%	50mg/L
Oil and Grease (mg/L)	43	< 5	< 5	< 5	100%	Not Visible

Note pH and Oil and Grease limits were removed from EPL in September 2014

Last exceedance on 13th May 2015 TSS 54mg/L

- Oil and grease remains at 100% compliant, no recording of any oil or grease in any overflow samples
- TSS 100% compliant,
- pH Monitoring and reporting only
- As of end January 2018, 994 days without water quality exceedance from Settlement Lagoon LDP16



Environmental Improvements – Berth 102 tour

- Group to visit Berth 102 and inspect Berth Drainage Project and NC14 Belt Wash System.
- Projects have improved PKCT water and dust management and reduced likelihood of environmental licence breaches.



Padigactive Materials (NOPMS)

Actions Tracking

Date Raised	Action Description	Actio n By	Action Status	Date Closed
1211-1	Provide further information on breakdown of "black dust" and various dust sources.	AC	Will seek further information through this next round of testing. January 2018 – latest samples have been with CSIRO since November, expecting results in next 3-4 weeks.	
8/3/17	Community group would like emails notifying them whenever the Seawall Road is closed.	LP	Addressed, PKCT procedure has been updated. LP will be notified internally through email of any planned closures. LP will email CCC group.	07/06/2017
8/3/17	Group requested to look at opening times of the Seawall Road gate as it seems to now be at 7:00am rather than 5am. Opening early would minimise likelihood of cars parking on main access road.	LP	Complete.	25/10/2017
8/3/17	Lock 2 nd gate at Seawall Road rather than first gate.	LP	Complete. Planners are aware of requirement and will as much as possible close second gate. Sometimes there is an operational need to close first gate.	06/07/2017
8/3/17	Group asked if PKCT had looked into Naturally Occurring	LP	Complete – LP raised topic at CoP meeting in Mackay recently with other	21/09/2017



Date Raised	Action Description	Actio n By	Action Status	Date closed
1612 - 15	Confirm with group whether 4pm meeting times remain the most practical.	LP	Group confirmed that 4pm is still ok. 8/3/17	8/3/17
1606 - 14	PKCT to undertake dust collection and analysis on dust from Barry's veranda if possible.	AC	Meeting at Links, PKCT to send off secondary dust gauge samples for analysis at CSIRO. Samples were subsequently collected and are now with CSIRO for analysis. Results expected early April 2017.	8/3/16



present.

the northern monitor.

Quality Slide".

Users Group.

1408-13

1412-03

1412-03

1408-13

1412-03

Complete

Complete

Complete

discussion

Complete

presentation.

Complete

Complete.

LP

LP

AC

AC/PG

AC/LP

Complete, subject to

Complete added to final

AC- discussion with Roger

Kirk from PKPC indicated

environmental matters not covered in detail and raised

on an exception basis.

Completed Actions					
Date Raised	Action Description	Action I			
1211-2	Review sampling arrangements at Links Seaside Apartments	AC			
1311-1	Links Seaside Apartments: AC provided BP with sketch of proposed holder.	BP			
1311-2	Investigate various types of tarps in use with consideration to their effectiveness as a dust and spill control. Include in proposed PKCT truck company audits.	LP			
1311-3	Ref. discussion on PM2.5, PM1.0- Review PKCT Dust Data to consider respective contributions in TSP and consider how best to	LP			

Clarify on the continuous dust monitoring slide that the data is for

LDP16 EPL limits were suggested to be added to the "Water

Request for feedback to the group re. general environmental

Anthony has old dust gauge in his yard. PKCT to remove.

performance of the Port. related to PKCT's participation in the Port

Incorporate summary slide from Port Kembla Harbour

Environment Group into next CCC presentation.



Completed Actions

Date Raised	Action Description	Action By	Action Status
0303 - 1	Provide definitions for "soot" and other point count analysis components.	LP	Complete – See "Attachment A" at end of presentation.
1510-01	Install bottle in 2 nd holder at Links Seaside Apartments site	AC	Completed post meeting; installed on 16.10.15
1510-02	Add NSEW indicator on dust gauge location plan and wind roses	LP	Complete post meeting
1510-03	PKCT website- increase font size of Hotline number	LP	Completed post meeting
1510-04	Update EPL web report dust monitoring location plan- Links Seaside Apartments	LP	Completed post meeting
1510-05	Change bottom arrow between item 7 and 8 on the "process stages of depositional dust monitoring" diagram	LP	Completed post meeting
1510-06	Re. depositional dust monitoring process- get PKCT sampling/ testing firm, SGS to present.	LP	Complete – SGS presented at March 2016 meeting
1408-13	Investigate analysing the dust captured by the continuous dust monitor filters.	LP	Complete - Coalbridge Services in Newcastle was sent samples and worked with CSIRO to undertake and report on dust on filters. Data reported to group in June 16 meeting.